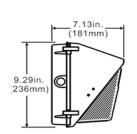
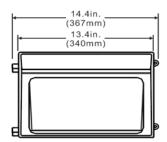



## **ASM-106 WALL MOUNT**









IDEAL FOR PARKING AREAS, ENTRANCES, WALKWAYS, UNDERPASSES, LOADING DOCKS, RECREATION AREAS.

## **PRODUCT FEATURES**

- \* UL LISTED FOR WET LOCATIONS
- \* HEAVY DUTY DIE-CAST ALUMINUM HOUSING WITH HIGH IMPACT / HEAT RESISTANT BOROSILICATE GLASS FOR ULTIMATE LIGHT DISTRIBUTION
- \* BOROSILICATE GLASS IS HINGED AND REI
- \* DARK BRONZE COLOR
- \* POWDER COATED FINISH ON THE HOUSIN
- \* SILICONE RUBBER INCLUDED TO PREVEN
- \* 1/2" TAPPED HOLES AVAILABLE FOR INSTALLING PHOTOCELL (PHOTOCELL OPTIONAL)
- \* ONE PIECE ANODIZED ALUMINUM DESIGNED REFLECTOR FOR BEST LIGHT EFFICIENCY
- \* IDEAL FOR MH 175 WATTS, HPS 150 WATTS AND 2 X PL42 MAX

CATALOG#	RATING	LAMPS	DIMENSIONS
ASM106-MH	175W MAX ( SPECIFY WATTAGE)	METAL HALIDE	14.4" W X 9.29" H X 7.13" D
ASM106-HPS	150W MAX (SPECIFY WATTAGE)	H.P.S	14.4" W X 9.29" H X 7.13" D
ASM106-2PL42	2 42W MAX	PL 42W	14.4" W X 9.29" H X 7.13" D

## ACCESSORIES (ORDER SEPARATELY)

ASM7106-VS	ASM106-WG	ASM106-VR
VANDAL SHIELD	WIRE GUARD STAINLESS	VISOR TEXTURED
IMPACT RESISTANT	STEEL CONSTRUCTION	BRONZE FINISH







Vandal Shield

Wire Guard

Visor

