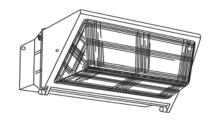
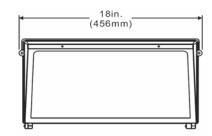
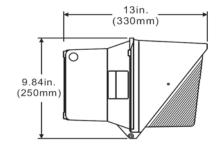


ASM-708 WALL MOUNT









IDEAL FOR PARKING AREAS,

ENTRANCES, WALKWAYS, UNDERPASSES, LOADING DOCKS,

RECREATION AREAS.

PRODUCT FEATURES

- * UL LISTED FOR WET LOCATIONS
- * HEAVY DUTY DIE-CAST ALUMINUM HOUSING WITH HIGH IMPACT / HEAT RESISTANT BOROSILICATE GLASS FOR ULTIMATE LIGHT DISTRIBUTION
- * BOROSILICATE GLASS IS HINGED AND REI
- * DARK BRONZE COLOR
- * POWDER COATED FINISH ON THE HOUSIN
- * SILICONE RUBBER INCLUDED TO PREVEN
- * 1/2" TAPPED HOLES AVAILABLE FOR INSTALLING PHOTOCELL (PHOTOCELL OPTIONAL)
- * ONE PIECE ANODIZED ALUMINUM DESIGNED REFLECTOR FOR BEST LIGHT EFFICIENCY
- * IDEAL FOR MH 400 WATTS, HPS 400 WATTS MAX

CATALOG#	RATING	LAMPS	DIMENSIONS
ASM708-MH	400W MAX (SPECIFY WATTAGE)	METAL HALIDE	18" W X 9.84" H X 13" D
ASM708-HPS	400W MAX (SPECIFY WATTAGE)	H.P.S	18" W X 9.84" H X 13" D

ACCESSORIES (ORDER SEPARATELY)

ASM708-WG	ASM708-VR
WIRE GUARD STAINLESS	VISOR TEXTURED
STEEL CONSTRUCTION	BRONZE FINISH



Wire Guard Visor

