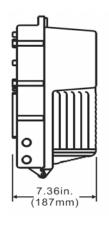
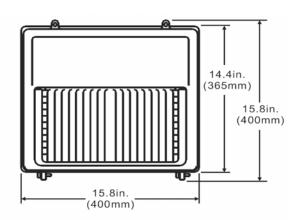
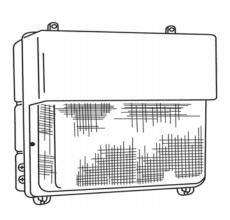


ASM-727 WALL MOUNT



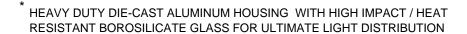
IDEAL FOR PARKING AREAS, ENTRANCES, WALKWAYS, UNDERPASSES, LOADING DOCKS, RECREATION AREAS.





PRODUCT FEATURES





- * BOROSILICATE GLASS IS HINGED AND REI
- * DARK BRONZE COLOR
- * POWDER COATED FINISH ON THE HOUSIN
- * SILICONE RUBBER INCLUDED TO PREVEN
- 1/2" TAPPED HOLES AVAILABLE FOR INSTALLING PHOTOCELL (PHOTOCELL OPTIONAL)
- ONE PIECE ANODIZED ALUMINUM DESIGNED REFLECTOR FOR BEST LIGHT EFFICIENCY
- * IDEAL FOR 400MH WATTS, & 400HPS WATTS MAX

CATALOG#	RATING	LAMPS	DIMENSIONS
ASM727-MH	400W MAX (SPECIFY WATTAGE)	METAL HALIDE	15.8" W X 15.8" H X 7.36" D
ASM727-HPS	400W MAX (SPECIFY WATTAGE)	H.P.S	15.8" W X 15.8" H X 7.36" D



1435 West 139TH Street Gardena, CA 90249 Tel: 310-323-2275 Fax: 310-323-6275

Website: www.arklighting.com Email: info@arklighting.com